British Railways

SOUTHERN REGION

Signal Instruction
No. 3. S.W.D.

SOUTH WESTERN DIVISION

Instructions to all concerned as to

INTRODUCTION OF COLOUR LIGHT SIGNALS BETWEEN EFFINGHAM JUNCTION AND LONDON ROAD (GUILDFORD)

(in place of certain existing semaphore running signals)

and

ABOLITION OF EXISTING CLANDON SIGNAL BOX

On SUNDAY, 25th JULY, 1965

Rules 77, 78, 79 and 80 to be observed. Drivers to keep a good look-out for hand signals.

Commencing at 00 20 on Sunday, 25th July, 1965, colour light signals will be brought into use in place of certain existing semaphore running signals between the above-mentioned points.

The existing Clandon signal box will be abolished.

Full details of the new signalling are shown on the diagram enclosed with this Instruction.

A plate bearing the prefix letters and the number of the signal will be fixed beneath each colour light signal. The prefix letters will denote the signal box which operates the signal as follows:—

Prefix letters	Signal box
"WW"	Effingham Junction

NOTE: The signals controlled by London Road signal box i.e., 12 and 12R will not be provided with prefix letters.

Automatic stop signals will be prefixed by the letters "WA". Other automatic signals not capable of displaying a red aspect will be prefixed by the letters "RWA".

SIGNALLING RECORD SOCIETY

<u>www.s-r-s.org.uk</u> DIGITAL ARCHIVE

This PDF Copy has been provided free of charge by David Allen in order to assist your research into UK signalling.

This file is one of a number scanned by David Allen using material from his own collection and from the collections of Phil Deaves, Robert Dey, David Ingham, Simon Lowe, John McCrickard, John Midcalf, Roger Newman, Richard Pulleyn and Chris Wolstenholmes. Thank you one and all. Many of the original documents are now in the SRS Archive or at the National Railway Museum.

You may also like to provide copies of Signalling Notices and Weekly (and periodical) Operating Notices as scans or as originals. The SRS is always willing to accept donations of any signalling or signalling related material for inclusion in the Society's Archive. Please contact the Archivist in the first instance.

For a list of PDFs currently available visit the list of <u>Weekly</u> Notices or <u>Signalling</u> Notices page.

If you have benefited from this PDF copy, why not join the Signalling Record Society and receive support for your researches and access to the Society's Archives

Members receive "The Signalling Record" six times annually plus a newsletter and have the opportunity to purchase SRS <u>books</u> and other <u>publications</u> at a discount. They also have access to back issues of The Newsletter and The Signalling Record which are only available to members. These contain a wealth of information accumulated since 1970, much of which is not readily available anywhere else.

In addition, Members have the opportunity to join signalling related visits to locations on the UK national and London Underground systems; and to other UK Railways.

To join the Signalling Record Society visit

www.s-r-s.org.uk/membform.html

The new colour light running signals will consist of two, three or four aspects and will be known as automatic or controlled signals, as explained below:—

Automatic signals are those which are not worked from a signal box and are controlled by track circuits only.

Controlled signals are those which are always controlled from a signal box and are also controlled by track circuits.

The new colour light stop signals will be fitted with small side lights repeating the aspects exhibited by the signals to assist Drivers of trains drawn up close to such signals.

The lower aspect of all colour light running signals will be 12 feet above rail level.

The new colour light running signals will be replaced to Danger after the front of the train has passed a distance varying from 15 yards to 340 yards beyond the signal.

The existing "Star" indicators on the up and down platforms at Effingham Junction formerly showing the position of the electric fouling bars will be abolished.

APPROACH LIGHT SIGNALS

A two-aspect approach light signal will be provided beneath Effingham Junction down starting signal. Indications will be exhibited in this signal as shown on the enclosed diagram.

SUBSIDIARY SIGNALS

An elevated subsidiary signal of the "position light type" will be provided beneath Effingham Junction up home signal (WW4) as shown on the enclosed diagram.

TELEPHONES

Telephones will be provided at or adjacent to certain signals as indicated on the enclosed diagram. Attention is drawn to the instructions headed "Telephones at Stop Signals" on page 63 of the General Appendix to Working Timetables and books of Rules and Regulations, also to the instructions headed "Telephones at Stop Signals—Rule 55 (g) (i)" on page 145 of the Western Section Appendix to the Working Timetables and Books of Rules and Regulations (as shown in Supplementary Operating Instructions No. 13) and to the instructions headed "Telephones at Stop Signals" on pages 151 and 152 of the Western Section Appendix to the Working Timetable and Books of Rules and Regulations (as amended in Supplementary Operating Instructions No. 13).

DETONATOR PLACING MACHINES

Detonator placing machines will be provided as shown on the enclosed diagram, each worked by a separate lever in the signal box. Attention is drawn to the instruction applicable to these machines appearing on page 67 of the General Appendix to Working Timetables and books of Rules and Regulations.

On completion of the work shown herein, Track Circuit Block Working will apply on the down and up lines between Effingham Junction and London Road (Guildford).

APPLICATIONS OF SEMAPHORE AND COLOUR LIGHT RUNNING SIGNALS AND ALL SUBSIDIARY SIGNALS

EFFINGHAM JUNCTION

DOWN RUNNING SIGNALS

- 21. Down Line to Down Siding.
- 23. Down Starting.
- 24. From Cobham Inner Home.
- 25. From Cobham Outer Home.
- 26. From Cobham Distant.
- 27. From Bookham Home.
- 29. From Bookham Distant.

UP RUNNING SIGNALS.

- Up Home.
 Up Calling On.
 To Bookham Starting.
 To Cobham Starting.

SHUNTING SIGNALS.

- From Down Siding Shunt.
 From Up Line Shunt.

LONDON ROAD

DOWN RUNNING SIGNALS.

- 10. Down Advanced Starting.11. Down Starting.12. Down Home.12R. Down Distant.

UP RUNNING SIGNALS.

- Up Distant.
 Up Home.
 Up Starting.

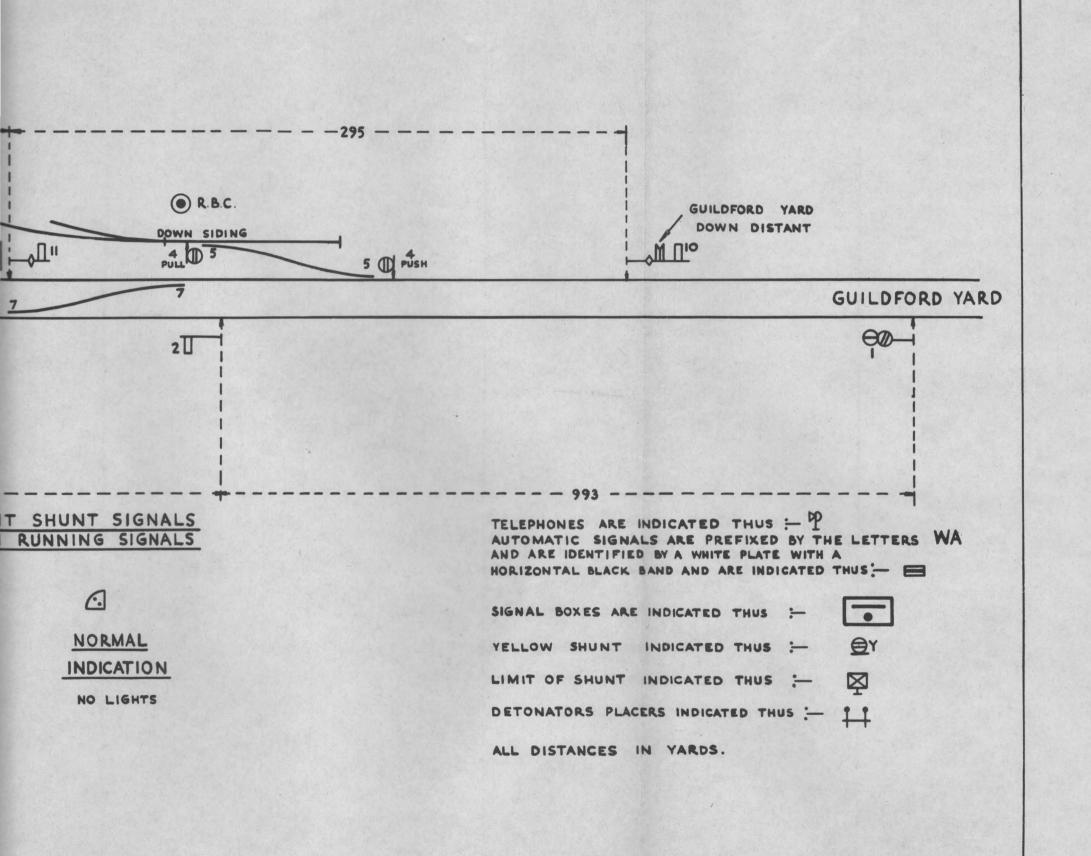
SHUNTING SIGNALS.

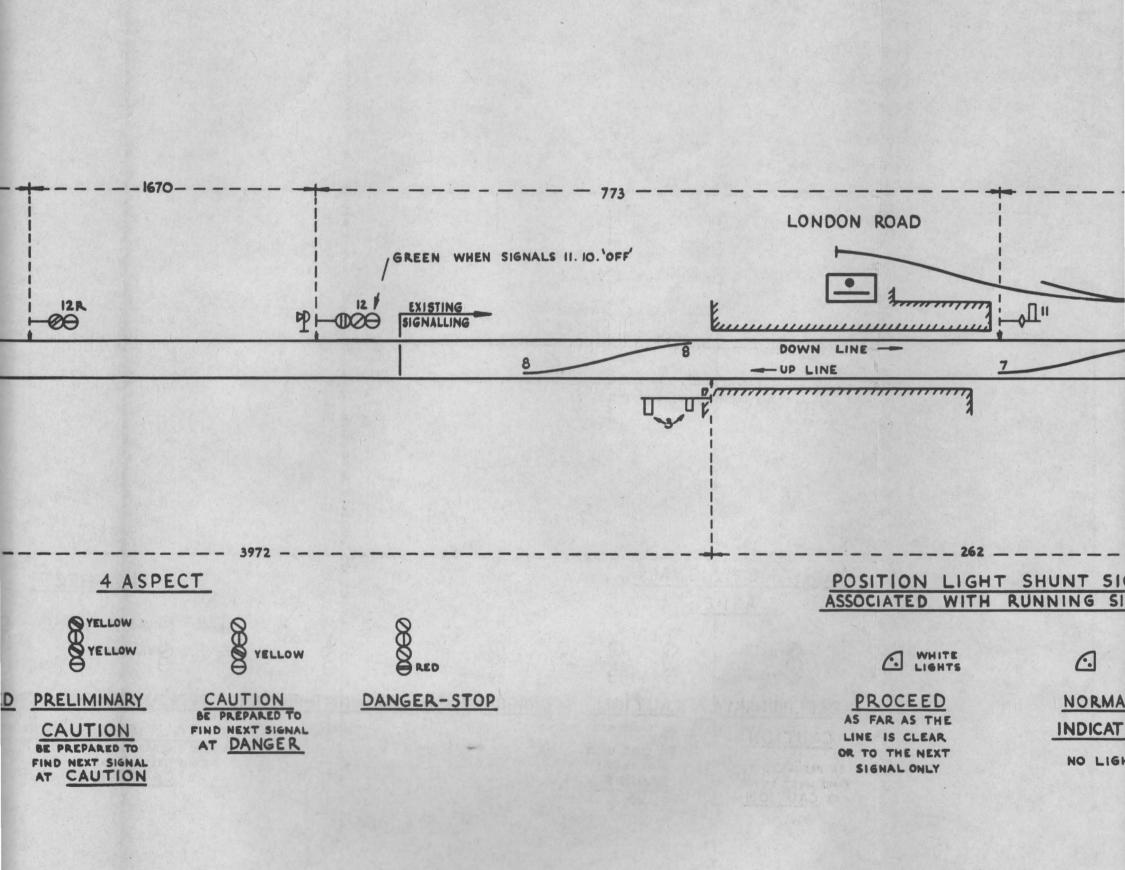
- 4. PULL. Shunt from Siding Through No. 5 Points.4. PUSH. Shunt to Siding Through No. 5 Points.

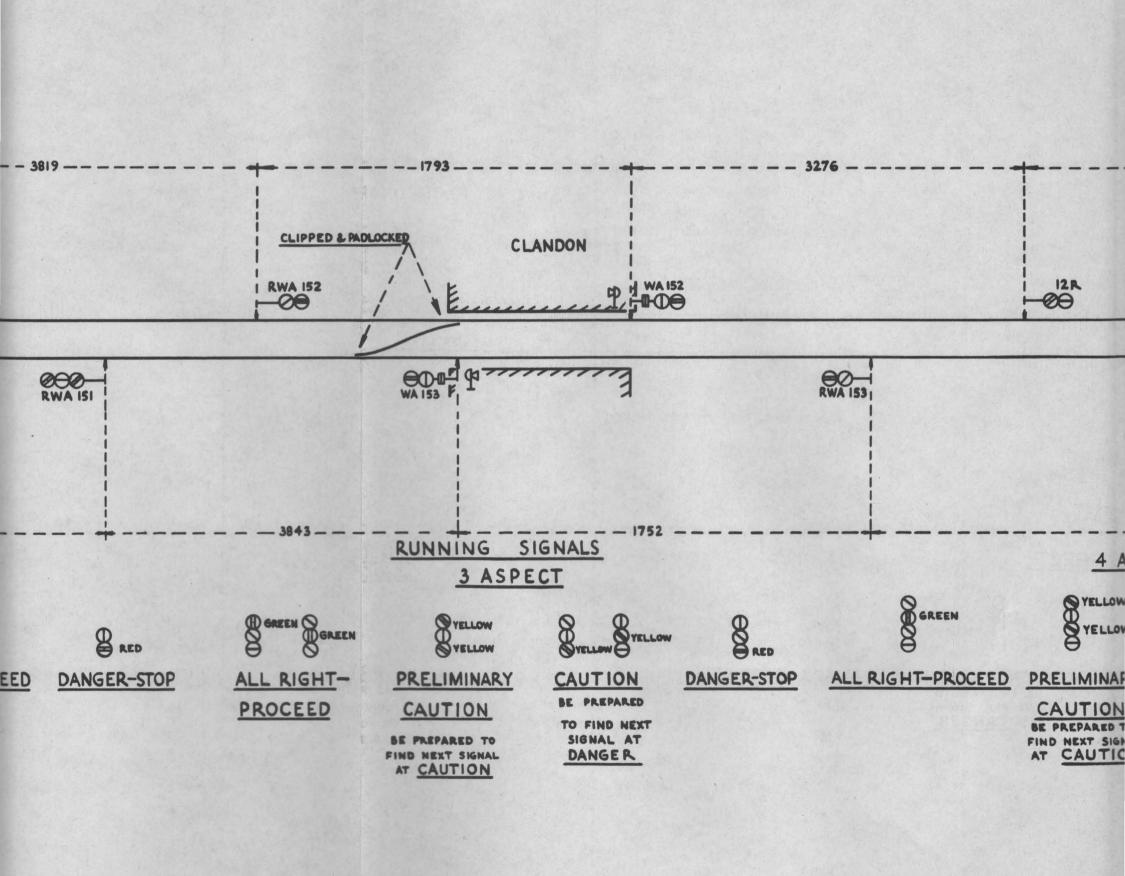
Wimbledon, 17th July, 1965

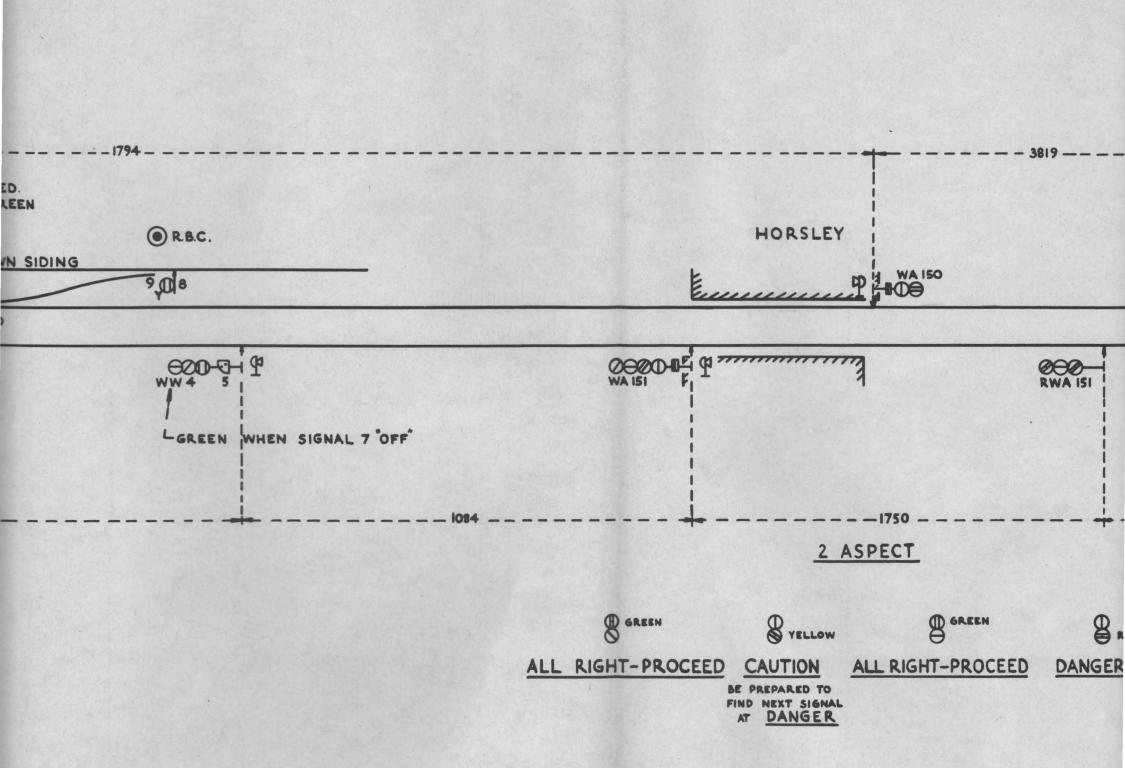
F. P. B. TAYLOR, Divisional Manager.

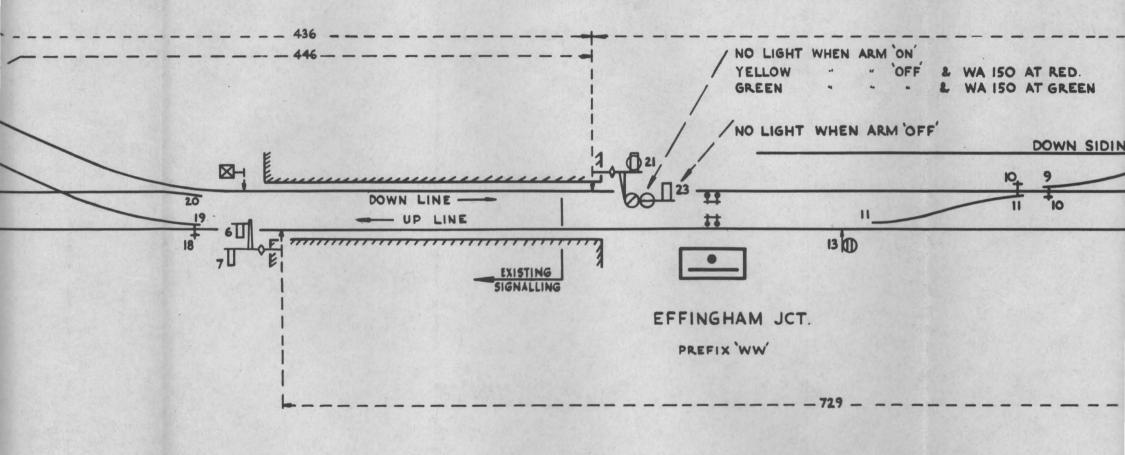
(ELEC/R/SA314/20/2)











SIGNAL INSTRUCTION No.3 S.W.D.

